



























Features

- ××100~305VAC input range
- **X** Efficiency up to 91%
- X Constant voltage mode + constant current mode output
- X IP67waterproof rating, can be installed outdoors and indoors
- **X** Protections: SCP, OTP, OVP
- X Output internal potentiometer adjustment, three-in-one dimming
- X Surge Protection: L/N-PE: 6KV, L-N 4KV
- X Lifetime > 50000 hours

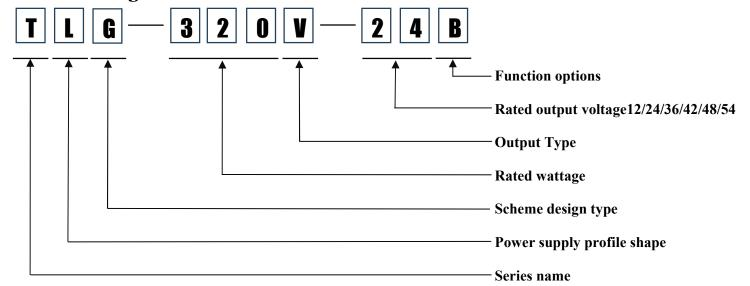
Applications

- X Led Strip lights
- X Led Linear Lights
- X Led Underwater Lights
- X Led Neon Lights
- X Led Stage lights
- X Led Underground Lights
- ★ Led Module Lights

Description

TLG-320V-B series is a 320W LED AC to DC power supply with constant current output and constant voltage output design as its main features. This series of models can work in the input voltage is 90--305VAC, and a variety of models with output rated voltages between 12V--54V are available. Has a high conversion efficiency of up to 90%, using no the fan is designed to work in the case temperature range of-40 °C to +80 °C under natural air cooling and heat dissipation. Metal shell and IP67 high protection level design can make TLG-320V-B is suitable for outdoor or indoor applications. TLG-320V-B is equipped with a variety of functional options (such as multiple dimming methods) to provide the best light system Design flexibility.

Model Encoding



TLG-320V-B

*** SPECIFICATION**

	MODEL	TLG-320V-12B	TLG-320V-24B	TLG-320V-36B	TLG-320V-42B	TLG-320V-54B	
	Voltage Range			100-305VAC			
INPUT	Frequency Range	47-63Hz					
	Power Factor	PF≥0.98/100VAC, PF≥0.95/220VAC, PF≥0.92/277VAC @full load					
	Efficiency	85.00%	87.00%	88.00%	90.00%	91.00%	
	AC Current		2.8A/ 115VA	C / 1.4A/230VAC / 1.	16A/277VAC		
	Inrush Current	25Amax.@Full Load,230VAC,Cold Start					
	Circuit Breaker	2 units (circuit breaker of type B) / 3 units (circuit breaker of type C) at 230VAC					
	Leakagel Current	<1mA / 277VAC					
	DC voltage	12VDC	24VDC	36VDC	42VDC	54VDC	
	Output rated current	8-12V	14.4-24VA	21.6-36VA	25.2-42A	32.4-54A	
	Rated power	320W	320W	320W	320W	320W	
	Ripple & Noise	120mVp-p	150mVp-p	200mVp-p	300mVp-p	300mVp-p	
OUTP	Voltage adjustment	10.5-14V	22-27V	33-40V	40-46V	49-58V	
UT	Current adjustment	1.5-2.5A	0.75-1.25A	0.5-0.84A	0.4-0.72A	0.3-0.56A	
01	Voltage accuracy	$\pm2.0\%$	士 1.0%	士 1.0%	\pm 1.0%	士 1.0%	
	Linear adjustment rate	士 1.0%	\pm 1.0%	士 1.0%	\pm 1.0%	士 1.0%	
	Load regulation ratio	士 1.5%	士 1.5%	士 1.5%	\pm 1.5%	士 1.5%	
	Start, rise time	800ms,80ms/115VAC, 500ms,50ms/230VAC@full load					
	Hold time (typ.)	30ms/115VAC, 230VAC					
PROT ECTIO N	Over Current	95-110%, constant current limit, automatic recovery after abnormal load conditions are removed					
	Over Voltage	16-18V	28-35V	41-49V	48-58V	59-68V	
		Turn off output voltage, restart recovery					
	Short circuit Protection	Hiccup mode, which can be automatically restored after the abnormal load condition is removed					
	Over Temperature	Turn off output voltage, restart recovery					
ENVIR O NMEN T	Working Temp	Tcase=-40°C+70°C					
	Max. Case Temp	Tcase=+90°C					
	Working Humidity	20-95% RH,No condensation					
	Storage Temp	-40+80°C, 1095% RH,No condensation					
	Vibration	10-500Hz,2G10min./1cycle,60min.eachalongX,Y,Zaxes					
		Conform UL8750(type"TL"), CSA C22.2 No. 250.0-08, BS EN/EN/AS/NZS 61347-1,					
	Safety Standards	BS EN/EN/AS/NZS 61347-2-13, independent, GB19510.1, GB19510.14,					
		EAC TPTC 004, KC61347-1, IP67					
	Withstand Voltage	I/P-O/P:3.75KVAC I/P-FG:2.0KVAC O/P-FG:1.5KVAC					
SAFE TY & EMC	Insulation impedance	I/P-O/P, I/P-FG, O/P-FG:100M Ohms / 500VDC / 25°C/ 70% RH					
	Electromagnetic	Conform BS EN/EN55015, BS EN/EN61000-3-2 Class C (@Load>60%);					
	Compatibility	BS EN/EN61000-3-3,GB/T 17743, GB17625.1, EAC TPTC 020					
		Bo ElvElio1000 5 5,0B/1 17/13, OB17025.1, Effect 11 10 020					
	Electromagnetic	Conform BS EN/EN61000-4-2,3,4,5,6,8,11; BS EN/EN61547, Light industry standards					
	compatibility	(Surge immunity: wire-to-ground4KV,Line-to-line:2KV), EAC TPTC 020					
	immunity						
	MTBF	>3000K hrs. MIL-HDBK-217F (25°C)					
RS	Dimension		(L) 255	mm*(W) 90 mm*(H)	45 mm		

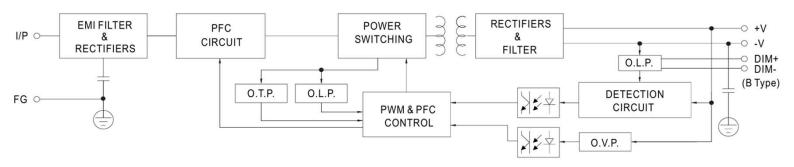
- 1: Please refer to "LED Module Driving Method".
- 2: Ripple and noise measurement method: Use a 12 "twisted pair, and the terminals must be connected in parallel with 0.1 uf and 47uf capacitors, and measure at 20MHZ bandwidth.
- 3: Type B only adjustable (through internal potential adjustment).
- 4: Accuracy: including setting error, linear adjustment rate, and load adjustment rate.
- NOTE 5: Unless otherwise specified, all specifications are measured at 230VAC input, rated load, and 25 °C ambient temperature.
 - 6: The power supply is regarded as a component used in combination with the terminal equipment. Because the EMC is affected by the entire device, the terminal equipment manufacturer needs to re-confirm the EMC of the entire device.

serie



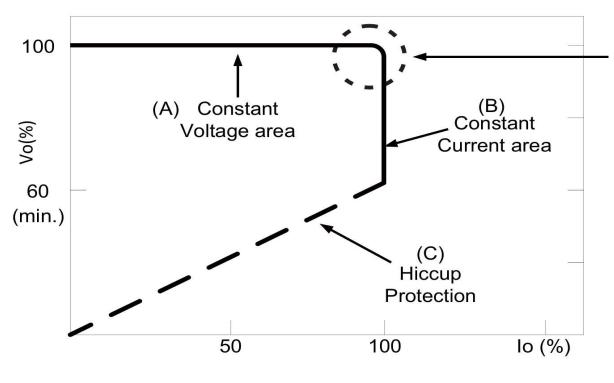
*** BLOCK DIAGRAM**

Oscillation frequency 100KHZ



*** LED DRIVING MODE**

This series is able to work in either Constant Current mode (a direct drive way) or Constant Voltage mode (usually through additional DC/DC driver) to drive the LEDs



In the constant current region, the highest voltage at the output of the driver depends on the configuration of the end systems. Should there be any compatibility issues, please contact FUSO.

Typical output current normalized by rated current (%)



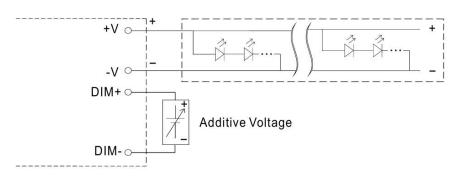
*** DIMMING OPERATION**



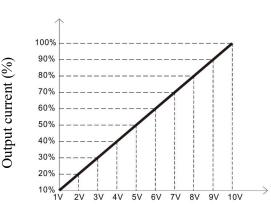
X 3 in 1 dimming function (for A/B-Type)

- * Output constant current level can be adjusted by applying one of the three methodologies between DIM+ and DIM-: $1 \sim 10$ VDC, or 10V PWM signal or resistance.
- Direct connecting to LEDs is suggested. It is not suitable to be used with additional drivers.
- Dimming source current from power supply: 100µA (typ.

****Applying additive1~10VDC**

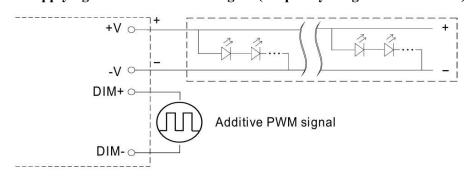


DO NOT connect "DIM- to -V

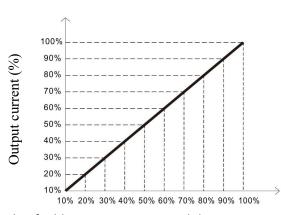


Dimming input: Additive voltage

***** Applying additive 10V PWM signal (frequency range 100Hz ~ 3KHz):

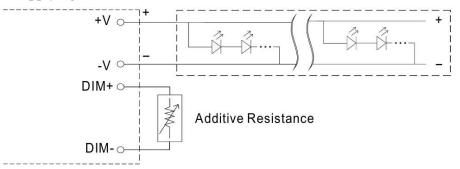


DO NOT connect "DIM- to -V

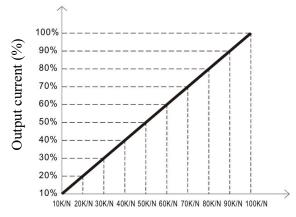


Duty cycle of additive 10V PWM signal dimming

XApplying additive resistance:



DO NOT connect "DIM- to -V

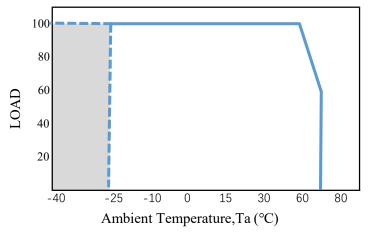


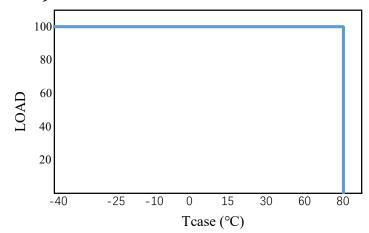
Dimming input: Additive

File name: TLG-320V-B SPEC 2024-10-25

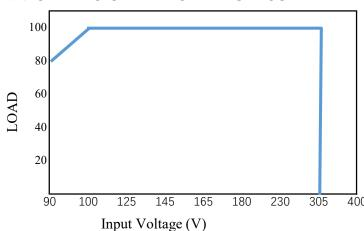


X OUTPUT LOAD vs TEMPERATURE(Note.10)

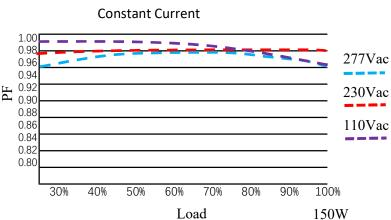




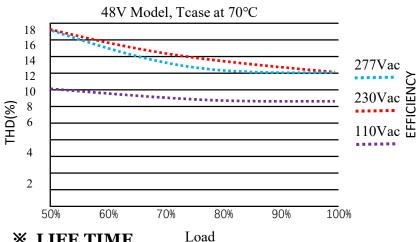
*** STATIC CHARACTERISTICS**



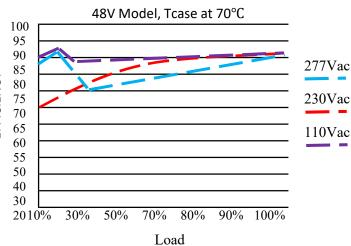




**** TOTAL HARMONIC DISTORTION (THD)**



*** EFFICIENCY vs LOAD**



X LIFE TIME



30

100 8060 40 20

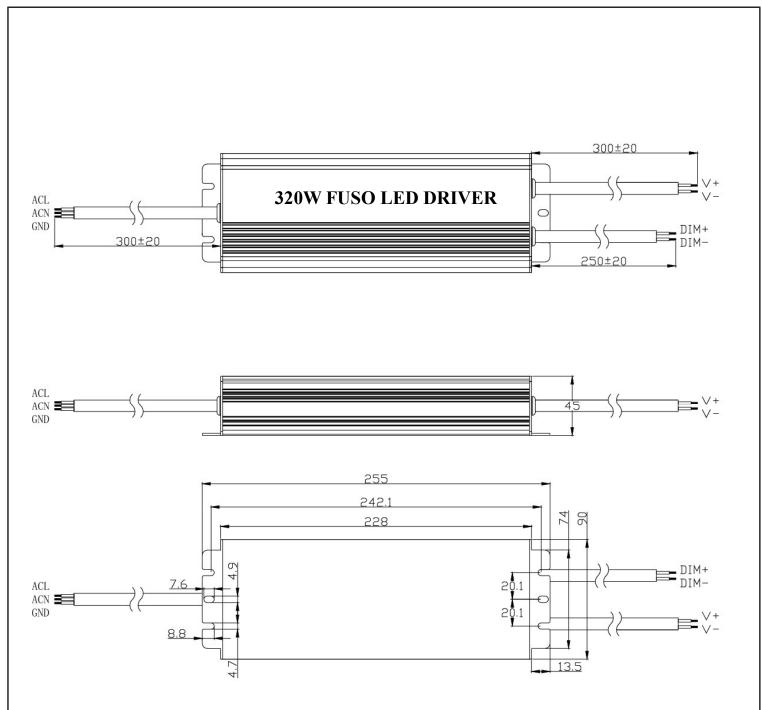
60 T case (°C) 70

File name:TLG-320V-B SPEC 2024-10-25

www.fusodriver.com

serie

MECHANICAL SPECIFICATION(Unit: mm)



NOTE					
Input Wire	BROWN: L; BLUE: N;				
Imput wife	Global certified wire: SJOW, HO5RN-F/YZW/PNCTF 3*17AWG 105°C 3*1.0mm, YELLOW&GREEN:				
Output Wire	RED:V+;BLACK:V-				
Output wife	Global certified wire: SJOW, HO5RN-F/ZW/PNCTF 2*17AWG 105 'C 2*1.0mm				
Grounding wire	YELLOW&GREEN:Ground Wire				

File name:TLG-320V-B SPEC 2024-10-25



PHYSICAL PICTURES OF PRODUTS



PRECATIONS:

When the dimming cable is not in use, insulate and waterproof it.

It is suitable for transportation by vehicles, ships and airplanes. During transportation,

It should be sheltered, sunscreen and loaded and unloaded in a civilized way.

Product storage shall comply with the provisions of GB3873-83.

Products with a storage period of more than 1 year should be re-inspected and can only be used after qualifying. The product complies with the EU RoHS Directive (2011/65/EU) and the European Parliament's amendments 2015/863/EU.